

| e-ISSN: 2278 – 8875, p-ISSN: 2320 – 3765| <u>www.ijareeie.com</u> | Impact Factor: 7.122|

|| Volume 9, Issue 5, May 2020 ||

# Hardware Implementation of an Automated Wheelchair with Temperature Detection

Sangeetha C N, GonepellI Kasthuri Goud, R Sai Teja, A Sri Nagalakshmi, K Rajashekhar Reddy

Assistant Professor, Department of Electrical and Electronics Engineering, St.Martin's Engineering College,

Secunderabad, Telengana, India<sup>1</sup>

U.G. Students, Department of Electrical and Electronics Engineering, St.Martin's Engineering College, Secunderabad,

Telengana, India<sup>2-5</sup>

**ABSTRACT**: In recent days persons with motor disability and aged persons using motility dependable devices such as wheelchair are increasing. Many physically handicapped people are unable to operate a power wheelchair easily without causing harm to others. Also in the presently existing devices there is no provision to measure the body temperature of the person who is using the wheelchair, which is highly inevitable in this pandemic situation. This paper presents about hardware modelling of Automated smart wheelchair with different control strategies and Temperature sensing. A prototype model of smart wheelchair system has been developed based on conventional wheelchair available in market. This model incorporates Electronic system configuration, A Sensor system for obstacle detection, A sensor system for Temperature detection, A Mechanical model, A Voice recognition system and a Joystick control. Experiments have been conducted on the developed automated smart wheelchair for testing its proper functionality.

**KEYWORDS**: Smart Wheelchair, Motor Disability, Obstacle detection, Temperature detection, Voice recognition system

### I. INTRODUCTION

Physically handicapped people are unable to perform regular tasks firmly. The people especially with motor disabilities need assistance from chaperone for their daily activities. For such kind of people if there is an access to a means of independent mobility it can increase the productivity in various fields, for example vocational and educational field. Many technologies and several applications are available in the market which helps handicapped people to perform their tasks. Powered wheelchairs can be designed using intelligent system and robotics. This project is mainly focused to develop a smart wheelchair that incorporates multiple control strategies such as voice control of wheelchair, Joystickcontrol, Obstacledetection system, Temperature detection, etc. In order to ease needy people with safe riding an ultrasonic sensor is used to record the obstacles present on the way. Based on the movement of joystick the motors will drive wheelchair in any four directions and speed on each direction increases as far the one presses joystick controller. The presence of obstacle on the way is detected by ultrasonic sensor and the motion in all three directions except backward direction ceases, and system if on motion comes to rest. This automated system is based on simple electronic control and mechanical arrangement that is controlled by programmable interface controller.

Paper is organized as follows. Section II describes about proposed system and block diagram. The flow diagram represents the step of the algorithm; working is given in Section III. Section IV presents experimental results showing results of images tested. Finally, Section V presents conclusion.

### II. PROPOSED SYSTEM

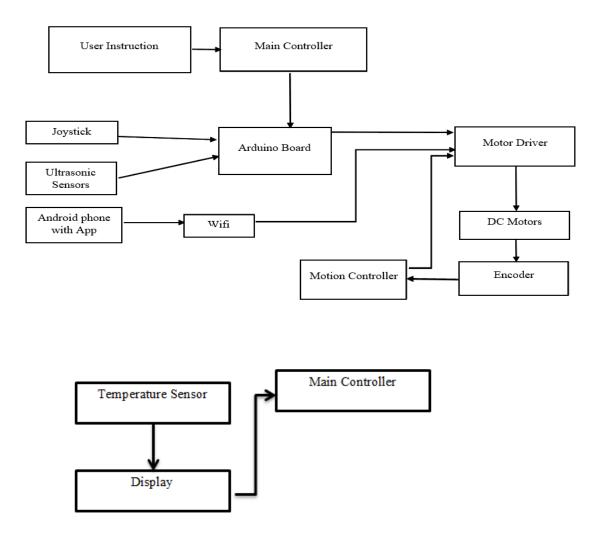
Till todayvarious kind of wheelchair prototype model have been developed. The proposed system consist a Temperature sensor for body temperature detection and consists a Voice Command interfacing system. This makes the system fully independent as the user do not require any other persons help for their movement. Temperature sensors measures the body temperature or even coldness that is generated and detect any physical change and produces digital or analogue output.



| e-ISSN: 2278 – 8875, p-ISSN: 2320 – 3765| <u>www.ijareeie.com</u> | Impact Factor: 7.122|

|| Volume 9, Issue 5, May 2020 ||

### Proposed System Block Diagram



### III. WORKING

Basically user can give five commands, accordingly the wheelchair will move. The voice commands of the user are recognized in the first step. Once it is recognized, the commands are converted into its equivalent instructions which drive the system. Voice recognition module and motor driving module are the major modules in the system. The voice recognition is done through voice recognition module. The output of this module is directed to Arduino which uses a motor driver IC to drive the motors.

The voice-controlled wheelchair works using unilateral mic, voice recognition module, Arduino and motors. The input to the system is the unilateral mic. It's capable to take user's voice commands and not bother about other noises. The output is in the form of voice signals and is transferred to the voice recognition module which acts as an interface between mic and Arduino. The Arduino then receive the output from voice recognition module thus converting it into binary code. Thus, the generated voice command is converted into machine understandable form and directed to Arduino. It is connected with motors to drive the wheelchair anywhere. Motors are responsible for the movement of wheelchair. Hence, motors receives input from the Arduino and depending upon the instruction type, motors moves accordingly. This system uses two motors connected with motor driver. There are five different instructions that can be given to the motors, they are forward, backward, left, right and stop. The movement of wheelchair depends only upon these five commands. The wheelchair responds to the voice command from its user to perform any movement's functions. The basic movement functions include forward direction, left and right turns and stop. In order to recognize



JOYSTICK MODULE

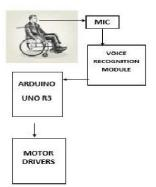
| e-ISSN: 2278 – 8875, p-ISSN: 2320 – 3765| <u>www.ijareeie.com</u> | Impact Factor: 7.122|

### || Volume 9, Issue 5, May 2020 ||


the spoken words, the voice recognition processor must be trained with the word spoken out by the user who is going to operate the wheelchair.





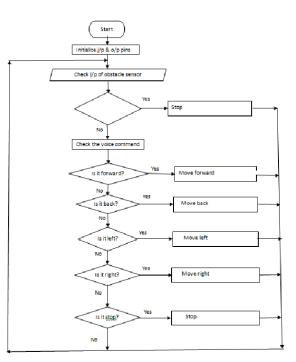


Wiring Diagram





Flow chart





## | e-ISSN: 2278 – 8875, p-ISSN: 2320 – 3765| <u>www.ijareeie.com</u> | Impact Factor: 7.122|

|| Volume 9, Issue 5, May 2020 ||

IV. EXPERIMENTAL RESULTS

The proposed system consists a Joystick control. The user can implement the command through joystick and then the command is sent to the Arduino. It will execute the command. After executing, the controller sends the command in the form of digital signal to the motor driving IC and the motor driving IC control the movement of the dc motors. Thus, the dc motor rotates according to the command of the joystick.Generally smart wheelchairs have used wide range of sensors such as IR sensors, sonars, bumbersetc to find the hurdles in its path. This paper focuses on modelling a wheelchairs that provides collision free movement at minimum cost with reduced modifications in currently available wheelchairs. Obstacle Detection system is an added advantage of this proposed model. Four Ultrasonic Sensors are the important component of obstacle detection system. Sensors where placed to cover maximum possible area around. These sensors where placed on four sides. The system works according to different input methods, which holds the wheelchair. In addition most of the inputs and outputs of the Arduino were used. The structure of the system allows continuous communication with all sensor monitoring the presence of obstacles, to send the information received by sensors to the Arduino. If the sensor sensed an obstacle the microcontroller disables commands and directions that lead to the obstacle and kept only enabled commands in which the sensors have not detected anything. Motor Driver is an interface between the DC motor and the Arduino. The commands are processed further towards driver and executed by DC motor to rotate the wheels in specific direction or to stop

Temperature sensor used to detect the temperature of the patient and gives the digital output that will appear on display. There are different types of temperature sensors used in the market today including resistance temperature detectors (RTDs), thermocouples, thermistors, infrared sensor, and semiconductor sensors. Each of them has a particular operating parameters. These sensors come in different varieties, but have one common thing: they all measure temperature by sensing a change in the physical characteristic.

JOYSTCK CONTROL UNIT





Resistor Temperature Detector (RTD)



.

| e-ISSN: 2278 – 8875, p-ISSN: 2320 – 3765| <u>www.ijareeie.com</u> | Impact Factor: 7.122|

 $\parallel$  Volume 9, Issue 5, May 2020  $\parallel$ 



IR sensor



When the stick was moved to the left:

When the stick was moved to the right

Testing results The serial monitor displays the X. Y and Z positions based on the position of the stick.



When the middle button was pressed:



(a)

(b)

(c)

Fig. (a) (b) (c) Testing results of joystick

When the stick was moved downward:

When the stick was moved upward:



| e-ISSN: 2278 – 8875, p-ISSN: 2320 – 3765| <u>www.ijareeie.com</u> | Impact Factor: 7.122|

|| Volume 9, Issue 5, May 2020 ||



### Fig.(d) Hardware design of wheelchair

### V. CONCLUSION

By incorporating Voice control, Obstacle detection system, Joystick Control and Temperature detection system we have designed a Smart wheelchair which helps the physically handicapped people more independent. This wheelchair has some added advantages such as

- Easy to drive with negligible efforts.
- Less Complexity and Hardware to mount.
- Can be mounted on the existing wheelchair.
- Wireless control helps to monitor the wheelchair.
- Reduces manpower and dependency on other human drive.
- Wheelchair is compact and economical.
- Provides easy movement for physically challenged people.
- Low power consuming and easy to operate the wheelchair.
- Can measure body temperature

### **Future Scope of the Project**

This project can further improved by a gesture control system for its movement, a system that gives voice message to health department if body temperature is high, also Solar Panels and Super Capacitors as battery backup for its continuous functioning.

### REFERENCES

- [1]. PuneetDobhal, Rajesh Singh, Bhupendra Singh, ShubhamMurari, 'Smart wheelchair for physically handicapped people using tilt sensor and IEEE 802.15.4 standard protocol', Conf. in Advances in Communication and Control System, 2013.
- [2]. ArvindPrasad ,Snehal Shah, PriyankaRuparelia, AshishSawant, 'Powered Wheelchair', International Journal of Scientific and Technology Research, Vol. 2, No. 11,2013.
- [3]. Yokoto S, Ohyama Y, Hashimoto H, Jin-hua She, 'Development of electric wheelchair controlled by human body motion', SIEC Annual Conf. 2008.
- [4]. "Design and development of voice/joystick operated microcontroller based intelligent motorized wheelchair" H.R. Singh, Abdul Mobin, Sanjeev Kumar, SundeepChauhan" and S.S. Agrawal Central Electronics Engineering Research Institute, CSIR Complex, Hillside Road, New Delhi-110 012, India.